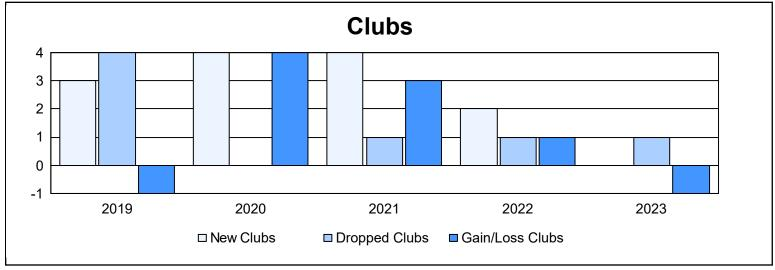
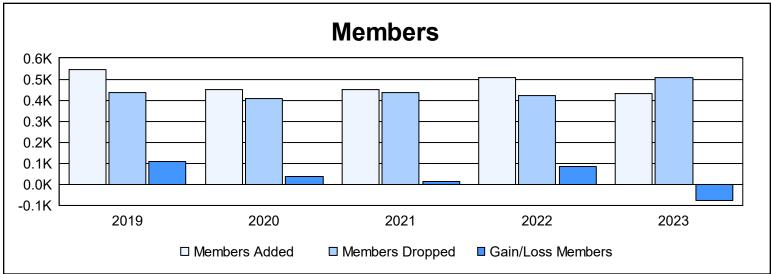
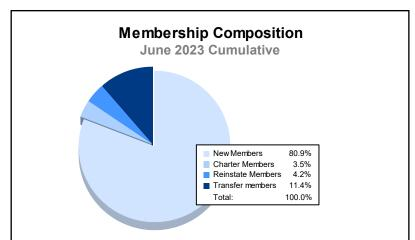
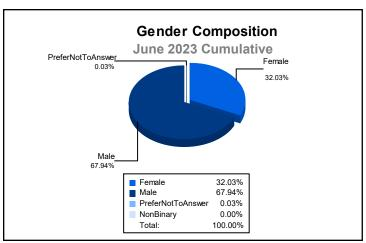
District 108 YA As of June 2023 Cumulative

Year	New Clubs	Dropped Clubs	Gain/ Loss Clubs	New Members	Charter Members	Reinstate Members	Transfer Members	Total Member Added	Total Members Dropped	Gain/ Loss Members
2018-2019	3	4	-1	392	84	46	22	544	435	109
2019-2020	4	0	4	318	99	13	18	448	409	39
2020-2021	4	1	3	318	99	17	18	452	437	15
2021-2022	2	1	1	401	61	14	31	507	422	85
2022-2023	0	1	-1	347	15	18	49	429	508	-79
Average	3	1	1	355	72	22	28	476	442	34









MBR0065 Page 2 of 2 5/10/2024 0:27:04PM